# Provisional Review of Fatal Collisions January to 31 December 2019

9 June 2020





#### Overview

- As of 31 December 2019, there have been 130 fatal collisions, which have resulted in 141 fatalities on Irish roads.
- This represents three less fatal collisions and one more death (+1%) compared to provisional Garda data for 2018.

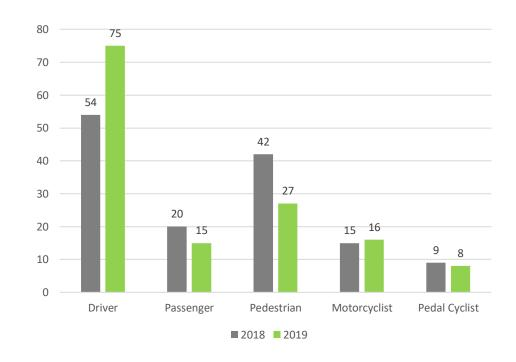






## Road User Type

- **Driver** and **passenger** fatalities represent two thirds of fatalities (64%) in 2019.
- There has been a decrease in the number of passenger (-5), pedestrian (-15), and cyclist fatalities (-1) in 2019 compared to 2018.
- Overall, compared to 2018, there was a net increase in vehicle occupant fatalities from 74 in 2018 to 90 in 2019 (+16).
- An increase has been seen among driver (+21) and motorcyclist (+1) fatalities



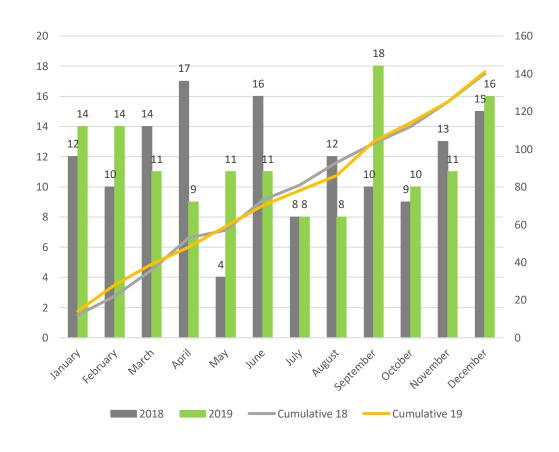
Seatbelts: Of the 89 drivers and passengers killed in seatbelt-equipped motor vehicles in 2019, 50% were wearing a seatbelt at the time of the collision; 26% were not wearing a seatbelt; and for the remaining fatalities, it was not yet known (24%).





#### Month of Year

- July and August had the lowest number of fatalities in 2019 (8 in each month).
- September (18) and December (16)
  had the highest number of fatalities.
- The average number of deaths per month in 2019 was equal to the monthly average in 2018 (12 deaths per month).



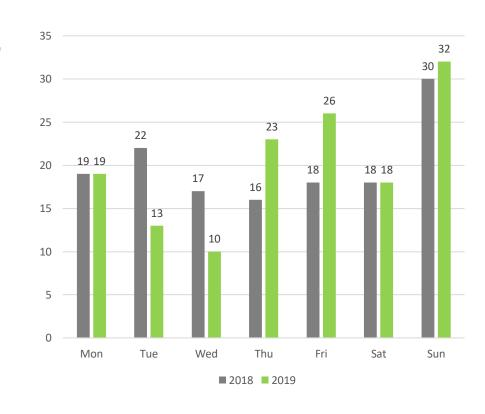




# Day of the Week

- Sunday (32) was the most dangerous day in 2019, followed by Friday (26) and Thursday (23).
- Over half of fatalities in 2019 occurred on Thursday, Friday or Sunday (57%).
- 81% of fatalities that occurred on Friday were between 6am and 6pm
- 34% of fatalities that occurred on Sunday were between 7pm and 11pm while 28% were between midnight and 6am.









### Summary 2019





there have been 141 fatalities in 130 fatal collisions



INCREASE OF 1%

in fatalities compared to **2018** 

**3 fewer** fatal collisions and 1 **more** fatality



DEATHS HAVE INCREASED

among

Drivers: 75 (+21) Motorcyclists: 16 (+1)

& have decreased among

Passengers: 15 (-5) Pedestrians: 27 (-15) Pedal cyclists: 8 (-1)



#### **DUBLIN and CORK**

had the highest number of fatalities for all road users (19 and 15 respectively)



# SEPTEMBER (18) and DECEMBER (16)

were the months with the highest number of fatalities



RSA SAFER ROADS, ONLY YOU CAN GET US THERE.